Can F-MTI semantic-mined drug codes be used for Adverse Drug Events detection when no CPOE is available?

Béatrice Merlin^a, Emmanuel Chazard^a, Suzanne Pereira^b, Elisabeth Serrot^c, Saoussen Sakji^b, Régis Beuscart^a, Stefan Darmoni^b

^a Medical Information and Records Department EA2694, University Hospital, Lille, France ^b CISMEF, LITIS EA 4108, Institute of biomedical research, University Hospital, Rouen, France ^c Vidal SA, France

Abstract

Background: Adverse Drug Events (ADEs) endanger the patients. Their detection and prevention is essential to improve the patients' safety. In the absence of computerized physician order entry (CPOE), discharge summaries are the only source of information about the drugs prescribed during a hospitalization. The French Multi-Terminology Indexer (F-MTI) can help to extract drug-related information from those records. Methods: In first and second validation steps, the performance of the F-MTI tool is evaluated to extract ICD10 and ATC codes from free-text documents. In third step, potential ADE detection rules are used and the confidences of those rules are compared in several hospitals: using a CPOE vs. using semantic mining of free-text documents, diagnoses and lab results being available in both cases. Results: The F-MTI tool is able to extract ATC codes from documents. Moreover, the evaluation shows coherent and comparable results between the hospitals with CPOEs and the hospital with drugs information extracted from the reports for potential ADE detection. Conclusion: semantic mining using F-MTI can help to identify previous cases of potential ADEs in absence of CPOE.

Keywords:

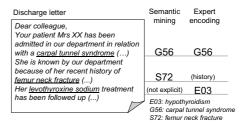
Adverse drug events, Electronic health records, Semantic mining, F-MTI, Medical reports, Discharge summaries, Terminology as topic.

Introduction

Adverse drug events (ADEs) are situations where some drugs, eventually combined with other drugs, lab abnormalities or clinical context lead to adverse events. Those events endanger the patients and induce extra costs. Many of those events can be prevented thanks to appropriate prescriptions or monitoring. ADE study often relies on electronic health records (EHRs). In those EHRs, computerized physician order entries (CPOEs) are the most important components because they provide reliable and available information about drug prescriptions. Unfortunately, many hospitals do not have any CPOE at disposal. But in that case, the free-text documents usually contain the main drug prescriptions: discharge summaries, discharge letters, exam reports, etc. A semantic-mining tool can extract that information from the text. The objective of this work is to check if a semantic mining tool can be used to extract drug codes in order to identify previous ADEs and to compute the confidences of potential ADE detection rules.

A tool has been developed since 2005 by the CISMEF team (Rouen University Hospital) and the Vidal company [1] and is called "F-MTI" French Multi-Terminology Indexer (a generic automatic indexing tool able to index documentation in several health terminologies). F-MTI is the property of the VIDAL Company. The aim of this study is to evaluate the F-MTI's performances for potential ADE detection.

Rationale



Precision: semantic mining has found G568.S72 but only G56 is true \Rightarrow P=0.5 **Recall:** semantic mining should have found G568.E03 but only found G56 \Rightarrow R=0.5

Figure 1 - Example of semantic mining applied on a discharge letter; precision and recall computation

FMTI (the French Multi-Terminology & Multi-Lingual Indexer) indexes any electronic text document with several terminologies. Work on the 2008 European Union funded PSIP project devoted to optimizing patient safety during drug prescription led to the addition of four new terminologies devoted to drugs into F-MTI's knowledge sources: the Anatomical Therapeutic Chemical (ATC) Classification (N=5,514), drug names with international non-proprietary names (INN) and brand names (N=11,353), the Orphanet thesaurus for rare diseases (N=7,424) and the chemical substances and pharmacological action terms of the MeSH Supplementary Concepts translated into French by the CISMeF team (N=6,505 out of over 180,672) [2].

Actually, FMTI includes 16 terminologies and 5 languages (French, English, Spanish, Portuguese and Danish).

- Terminologies : ICD10 (fr/eng/dk), SNOMED3.5 (fr), CCAM (fr), MeSH (fr/eng), TUV (fr/sp/pt/eng), DCI (fr), NC (fr), MeSHSC (fr), ATC (fr/eng/dk), VCM (fr), ICD9 (eng/fr), ICPC (fr), DRC (fr), IUPAC (dk), ACTS (dk)
- Mappings : ICD10-MeSH, ICD10-SNOMED3.5, SNOMED3.5->ICD10, MeSH-SNOMED, ATC->MeSH, MeSHSP->MeSH, ATC->VCM, ICD10->VCM. Some mappings are taken from the UMLS, other mappings were manually created by several experts team from Orphanet, Vidal and CISMeF.

FMTI is called via a Web API, where the terminologies and the languages used for indexing can be selected. The results are returned in HTML, TXT and XML.

For each discharge letters, the document is first broken into sentences. Then each sentence is normalized (accents are removed, all words are switched to lower case and stemmed...) and stop words are removed to form a bag of words containing all the content words. The "bag" thus obtained is matched independently of the order of the words against all the 15 terminologies terms that have been processed in the same way. All terms formed with at least one word of the sentence are retrieved. Longer matches are preferred to shorter ones. All these candidate indexing terms are restricted to the semantically closest ATC and ICD10 terms using inter-concept relationships. FMTI can index a discharge letter in less than 1 second.

Semantic Mining is mainly oriented towards automatic indexing. For the evaluation of automatic indexing, different criteria can be measured, according to the literature [3-4]. The quality of the automatic indexing is evaluated by comparing the results of this automatic indexation (the candidate set) and the results of a gold standard (the gold standard set) on an evaluation dataset. The gold standard is the manual indexing performed by a human expert (Figure 1). For that purpose, different measures are commonly recognized as pertinent:

- **Precision (P)** is the number of indexing terms present in both candidate and gold standard sets divided by the total number of indexing terms in the candidate set. It measures the ratio of signal.
- Recall (R) is the number of indexing terms present in both candidate and gold standard sets divided by the total number of indexing terms in the gold standard set. It measures how well gold standard indexing terms are retrieved.
- F-measure (F) is the weighted harmonic mean of precision and recall. The traditional F-measure or balanced F-score is: F = 2 * P * R/ (P + R) where F is the F-measure, P is the precision and R is the recall.

In this study, three main metrics are calculated to show the performance of F-MTI indexing compared to the gold standard manual indexing: Precision, Recall and F-measure. These metrics are often used to evaluate the performances of automatic indexing tools [5].

Materials and Methods

In order to evaluate the equivalence of Semantic Mining and complete EHRs including CPOEs for ADE detection, three complementary validation methods are applied. The 10th revision of the International Classification of Diseases (ICD10) classification is used for diagnoses. The Anatomical Therapeutic Chemical classification is used for drugs.

Step 1- extraction of ATC codes from free-text documents: agreement between F-MTI and experts

The aim of this first phase is to measure the accuracy of the extraction of the drug names included in the various free-text documents by means of the F-MTI Semantic Mining Analyzer.

Several de-identified discharge letters are obtained:

- 4,000 from the Rouen University Hospital (F), from which 50 are used for the validation task
- 10,000 from the Denain General hospital (F) , from which 32 are used for the validation task

The drug names extracted by automatic semantic mining (F-MTI) are compared with the ones obtained from human medical expertise.

In the discharge letters, the drug names appear as brand or commercial names in 90% of cases, or as international names (INN). The list of brand names and INN names available in France are provided by the Vidal Company [1].

F-MTI indexing tool is used to extract the drug names and index them into ATC Codes: the results are gathered in the candidate set. The gold standard set is the result of the manual indexing performed by a human expert: the gold standard set. Human experts are a pharmacist and a medical archivist in Rouen; and two physicians in Denain.

In each free-text document, the Experts list

- the drug names recorded in the document (this is the "gold standard"),
- the drug names extracted by the F-MTI semantic tool.

Those lists are used to compute the precision and the recall.

Step 2- extraction of ATC & ICD10 codes from free text: agreements between F-MTI and EHR

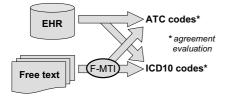


Figure 2 - Second validation step

In the Denain General Hospital, both the CPOE and the freetext documents are available. In this phase, the results of the semantic mining of the free-text documents (for the identification of the drugs prescribed or administered to the patient) are compared with the ones registered in the CPOE (Figure 2). This phase allows for computing the concordance between semantic mining analysis results and CPOE extraction for the identification of the drugs potentially linked with potential ADEs. This phase is only feasible in a hospital equipped both with a Hospital Information System containing the free-text documents and a CPOE System.

37 anonymized patients' complete EHRs from the Denain General Hospital are used. Those records include:

- data from the EHR and the CPOE: ICD10 codes for diagnoses, ATC codes for drugs,
- the free-text documents and the results of the automatic indexing of these letters by Semantic Mining (F-MTI): ICD10 codes and ATC codes too.

The Method consists in the careful comparison of the codes obtained from semantic mining of the free-text documents with the codes contained in the EHR and CPOE. The comparison of drug codes (through ATC Classification) and the comparison of diagnosis codes (through ICD10 classification) are performed separately. The so-obtained codes are compared. The recall R and the precision P are computed in each case.

This third validation phase consists in exploring the results of data-mining-based potential ADE detection rules when drugs are obtained from Semantic Mining of the various free-text documents, in case of absence of CPOE. This is done by studying the frequency of potential ADEs in the Rouen university hospital and comparing this frequency with the ones observed in hospitals where a CPOE is implemented (Copenhagen and Denain) (Figure 3).

The Material is represented by 245 data-mining-based detection rules obtained from various departments [6]. Those rules are a set of conditions that can lead to a traceable potential ADE. For each rule, the confidence is computed in Denain, Copenhagen and in the Rouen University Hospital where Drugs are obtained from Semantic Mining Analysis.

Step 3- validation of the use of the semantic mining results for data-mining-based ADE detection

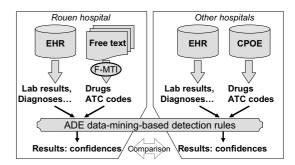


Figure 3 - Third validation step

Each rule is characterized by its confidence (1: proportion of outcome knowing that all the conditions are met) and its support (2: proportion of records matching both conditions and outcome).

$$Confidence = P(E | C_1 \cap ... \cap C_k)$$
(1)

Support = P(
$$E \cap C_1 \cap ... \cap C_k$$
) (2)

The Method consists in the comparison of the confidences (positive predictive values) of the rules in the different places:

- the Rouen hospital where ATC codes are extracted from summaries,
- the other hospitals where ATC codes are extracted from CPOEs. The datasets from Denain and Copenhagen are pooled together to have only 2 datasets to compare. Moreover, pooling all the other datasets allows to get a better estimate of the confidence of the rules.

For each rule, all the stays that match the conditions of the rule are considered. The aim is then to test the independency between two binary variables using a Fisher's exact test:

- the occurrence of the effect (0 = "No" / 1 = "Yes"),
- the drug extraction method (CPOE/semantic mining)

For a given rule two results can be obtained:

- if p value < 0.05 then there is a significant difference between the confidence of the rule in Rouen and in other hospitals (the variables are not independent)
- if p value > 0.05 then no significant difference is observed between the confidence of the rule in Rouen and in other hospitals.

None of those results is interesting <u>rule by rule</u>. If significant p value is obtained for one rule, it is not surprising because the PSIP project showed that the confidences of the rules depend on the context in which they are used in (the patients, the practices and the knowledge are different) [7]. But if most of the rules look like having similar confidences in Rouen than in

other places, it is an argument to say that the results of rules evaluation are consistent in Rouen compared with other hospitals.

Results

Step 1- extraction of ATC codes from free-text documents: agreement between F-MTI and experts

The main results in the Rouen university hospital are:

- the overall Precision is P = 0.84
- the overall Recall is **R** = 0.93
- the F-measure is $\mathbf{F} = \mathbf{0.88}$.

The main results in the Denain General Hospital are:

- the overall Recall is **R** = **0.88**
- the overall Precision is **P** = **0.88**
- the F-measure is **F** = **0.88**

These results are coherent although the hospitals use different Hospital Information Systems, employ different physicians and take in care different populations of patients.

They appear as so successful as compare to the literature [8-10] particularly in the context of the French language where some particular difficulties have to be overcome (particularly negations or some verbal passive forms).

Step 2- extraction of ATC & ICD10 codes from free text: agreements between F-MTI and EHR

ATC codes extraction:

The ATC codes from the semantic mining are considered as "candidates" while the ATC codes from the CPOE are given as "the "gold standard". The results are (Table 2):

- the overall Recall is **R** = 0.37,
- the overall Precision is P = 0.73,
- the F-measure is $\mathbf{F} = 0.49$

	Drugs:	Drugs:	Diagnoses:
	SM vs DB	SM vs Experts	SM vs DB
Recall	37.4 %	88.4 %	26.7 %
	[33-42]	[85-92]	[21-32]
Precision	72.6 %	88.4 %	17.3 %
	[67-78]	[85-92]	[14-21]
F-measure	49.4 %	88.4 %	21.0 %
	[46-53]	[85-92]	[18-24]

Table 2 - Ability of F-MTI to replace EHR or CPOE codes

SM=semantic mining, DB=database

ICD10 codes extraction:

When the F-MTI tool is compared with the spontaneous encoding process, which is essentially based on economic considerations, the results are not as good as when compared with an expert encoding based on the free-text documents:

- the overall Recall is $\mathbf{R} = 0.27$,
- the overall Precision is P = 0.17,
- the F-measure is $\mathbf{F} = 0.21$

Step 3- validation of the use of the Semantic Mining results for data-mining-based potential ADE detection

The comparison between Rouen and other hospitals datasets is performed on each rule separately. Rule n°53 is provided as a detailed example.

<u>Rule N° 11:</u> Vitamin K antagonist (VKA) & Antiepileptic \rightarrow Appearance of too low an INR (International Normalized Ratio; risk of thrombosis)

In that example, no significant difference is observed between Rouen and other hospitals pooled together.

The same method is applied on the 245 validated rules. A significant difference between the pooled confidence and the Rouen confidence can be observed in 50 rules (20.4% of the rules).

Object	Rouen	Other hospitals
Stays matching both the conditions and the effect: VKA & antiepileptic & too low INR	2	43
Stays matching the conditions: VKA & antiepileptic & no too low INR	6	206
Confidence	33%	21%

Table 1 - Comparison between Rouen and other hospitals

Fisher's exact test: p value=0.61 (independence, α =0.05)

Discussion

The expert review before using the F-MTI is very time consuming, that's what the validation sets (50, 32) are small.

Predicting ICD10 codes is not an easy task when native data from the EHRs are used as the "gold standard" instead of an expert summary-based encoding. The ICD10 codes that are in the EHRs were most often encoded for economic objectives and include other information sources than the text documents. Moreover, the agreement between two experts is not so high [11].The results were coherent with the one obtained in a previous study [12].

Predicting ATC codes looks more successful although that task was performed on unstructured free text. Though mining the summaries poses problems. In discharge summaries, most often, only drugs previously taken by the patient and drugs prescribed at discharge are mentioned. In particular, some treatments only administered during the hospitalization (oxygen, pain killers, rehydration solutions, etc.) are never mentioned, which decreases the recall. Moreover the therapeutic information seems to be very rare when the patient has died during the hospitalization: there is no discharge treatment, and most often only clinical information is provided.

The F-MTI tool has to be improved. It encounters difficulties to recognize brand names in the discharge summaries due to identified problems that are currently being corrected. Some additional problems are linked with incorrect spelling of the names in the discharge summaries. Some brand names are written improperly with dash ("-") or underscore ("_") or with an incorrect space " " (e.g. di-antalvic, diffu k, di hydan, cacit D, calcidose vit D, co renitec). On the contrary, some brand names are written without dash ("-") or underscore (" ") or space (" "), as normally they should have to (e.g. chibroproscar instead of chibro-proscar; bipreterax instead of bipreterax). Some other misspellings or mistyping are quite frequent (e.g. triapridal instead of tiapridal, genopevaryl instead of gynopevaril, dextroproposifene instead of destroproposyfene, piperacetam instead of piracetam, ketoderme instead of ketoderm). For this type of mistakes, VIDAL team is now working on a phonemization algorithm to improve the system.

Some mistakes are redundant, e.g. the brand name is *cacit D3*. It is not automatically indexed and *cacit* is indexed instead of it. The same is occurring with *di-antalvic & antalvic* and *calcidose Vit D & calcidose*.

Some mistakes are more difficult to correct, as they refer to ambiguous terms. For instance in the lab results section of a discharge summary, *Albumin* refers to a lab result, while *Albumin* is also the brand name of a drug. This ambiguity will have to be handled. As FMTI is multilingual (French, English, Spanish, Portuguese and Danish), an extension of this study would be to index the discharge letters with the other 4 languages.

Conclusion

This validation task demonstrates that the F-MTI tool is able to identifying commercial and brand names of drugs in the free-text documents. The study allows identifying courses of action to improve the tool. A semantic mining tool is probably not able to automatically discover ADE prevention rules from previous hospital stays. It is not able to prevent ADEs as the discharge summaries and letters are always written after the end of the stay. Nevertheless, semantic mining of those documents can help to retrieve administered drugs in absence of CPOE in order to compute the confidence of potential ADE detection rules. Doing that, semantic mining of the free-text documents allows for potential ADE detection in former hospital stays.

Acknowledgments

The research leading to these results has received funding from the European Community's Seventh Framework Program (FP7/2007-2013) under Grant Agreement n° 216130 -the PSIP project [13]. The authors would like to thank CISMeF & VIDAL Team for their help in implementation, study design and result analysis.

References

- [1] Vidal SA. [cited 2010 march 8]; Available from: http://www.vidal.fr/societe/vidal.
- [2] Pereira S, Sakji S, Névéol A, Kergoulay I, Kerdelhué G, Serrot E, Joubert M, & Darmoni SJ. Abstract multiterminology indexing for the assignment of MeSH descriptors. AMIA symp., 521-525, IOS Press, 2009.
- [3] Makhoul J, Kubala F, Schwartz R, Weischedel R: Performance measures for information extraction. In: Proceedings of DARPA Broadcast News Workshop, Herndon, VA, February 1999.
- [4] Nakache D., Metais E., Timsit J. Evaluation and NLP. proceedings of DEXA Database and Expert System Application, 626–632, 2005.
- [5] Pereira S, Névéol A, Kerdelhué G, Serrot E, Joubert M & Darmoni SJ. Using multi-terminology indexing for the assignment of MeSH descriptors to health resources in a French online catalogue. AMIA symp., 586-590, 2008.
- [6] Chazard E, Preda C, Merlin B, Ficheur G; PSIP consortium, Beuscart R. Data-mining-based detection of adverse drug events. Stud Health Technol Inform. 2009;150:552-6.
- [7] Chazard E, Ficheur G, Merlin B, Serrot E, Beuscart R. Adverse Drug Events Prevention Rules: Multi-site Evaluation of Rules from Various Sources. Stud Health Technol Inform. 2009; 148:102-11.
- [8] Evans DA, Brownlow ND, Hersh WR, CampbellEM. Automating Concept Identification in the Electronic Medical Record: An Experiment in Extracting Dosage Information. AMIA 1996 Symposium Proceedings. 1996:388-92.
- [9] Sirohi E, Peissig P. Study of Effect of Drug Lexicons on Medication Extraction from Electronic Medical Records. Pacific Symposium on Biocomputing; 10:308-18. 2005
- [10] Gold S, Elhadad N, Zhu X, Cimino JJ, George Hripcsak, Extracting Structured Medication Event Information from Discharge Summaries AMIA 2008 Symposium Proceedings 237-241
- [11] Henderson T, Shepheard J, Sundararajan V. Quality of diagnosis and procedure coding in ICD-10 administrative data. Med Care. 2006 Nov; 44(11):1011-9.
- [12] Pereira, S; Névéol, A; Massari, P; Joubert, M & Darmoni, SJ. Construction of a semi-automated ICD-10 coding help system to optimize medical and economic coding. Stud Health Technol Inform, Volume 124, Pages 845-850, 2006.
- [13] Patient Safety by Intelligent Procedures in medication. [cited 2010 march 8]; Available from: http://www.psipproject.eu.

Address for correspondence

Béatrice Merlin, service d'information et des archives médicales, CHRU Lille, 2 avenue Oscar Lambret, 59037 Lille Cedex, France